





DESCRIPTION

Typology Modular sofa without junction elements, can be freely composed

Structure Wood and by-products

Backrest cushion Multi-density polyurethane foam

Pre-cover Cotton cloth and feather

Final cover Sofas and composable elements

Option 1: stretched, removable cover in fabric or leather

Sofas, armchairs, daybed and pouf

Option 2: sofas, armchairs, daybed and pouf: slipcover in removable fabric with silk profile

Feet Die-cast painted aluminium

Profile Painted aluminium extrusion

Optional cushions Cotton cloth and feather



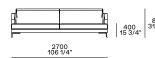
DIMENSIONS

Sofas

Sofa with low armrests



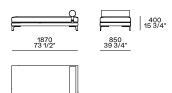




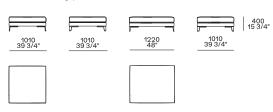


Freestanding elements

Freestanding day bed

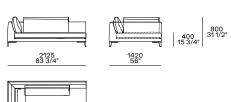






Whit roll cushion and band in hide colours

XL element



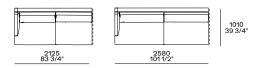
Chaise lounge



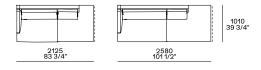


Components

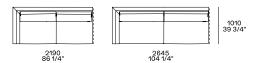
End unit lh-rh with low armrest



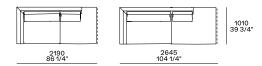
Peninsula end unit Ih-rh with low armrest



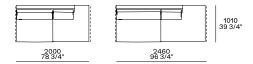
End unit Ih-rh with high armrest



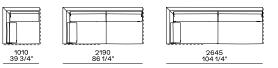
Peninsula end unit lh-rh with high armrest



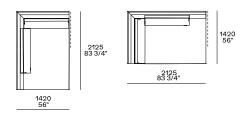
Peninsula Ih-rh



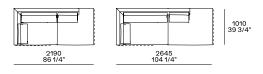
Corner unit Ih-rh



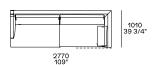
XL element



Peninsula corner Ih-rh



End unit corner lh-rh with low armrest



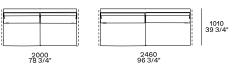
Chaise longue end unit lh-rh with low armrest



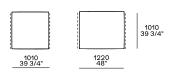
Pouf end unit Ih-rh



Central unit



Pouf



Cushions

Lower back cushion depth 80 mm

750 960 29 1/2" 37 3/4"

500 19 3/4"

19 3/4"

For XL elements

Cuschions

450 450 450

450 45 7 3/4" 17 3